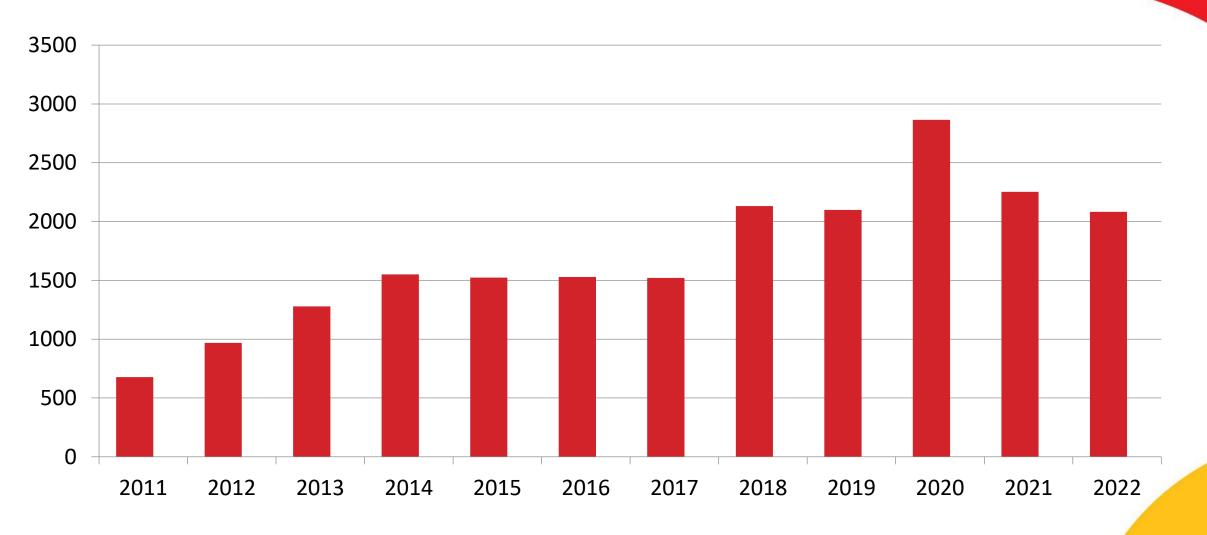
# BUSINESS DEVELOPMENT STATISTICS 2022



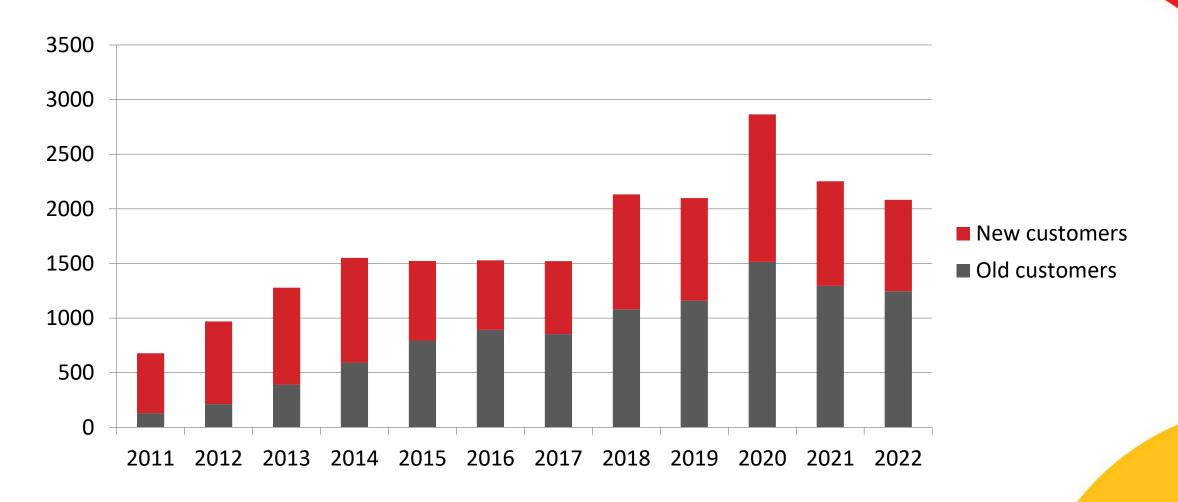


#### All customers 2011 – 2022





#### New and old customers 2011-2022



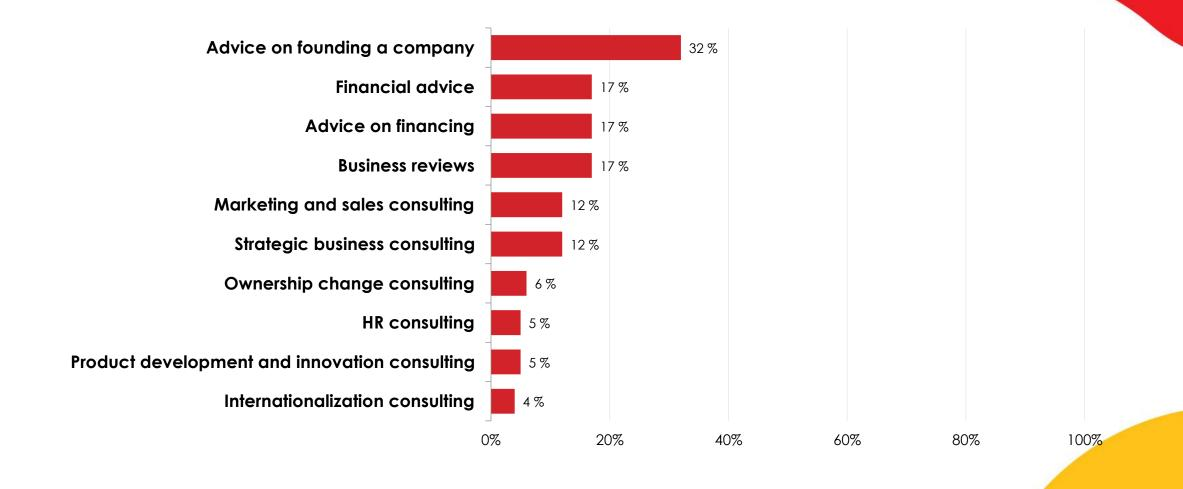


# Customers by locality, 2022 (2021)

Municipality	All customers, 2022	All customers, 2021
Järvenpää	426	452
Karkkila	77	91
Kerava	346	336
Nurmijärvi	387	411
Pornainen	66	62
Sipoo	222	247
Tuusula	367	438
Other	191	215
In total	2082	2252



### Breakdown of services TOP 10, 2022





# Results of consulting activities 2022

Consulting activity	2022
Business reviews	1766
Business / project plans	376
Surveys or reports	2256
Marketing plans	98
Product development plans	36
Internationalization plans	10
Human resources plans	27
Training plans	4
Ownership change plans	46



# Results of consulting activities 2022

Consulting activity	2022
StarttiPlus development plans	43
Participants at events	1094
Financial calculations/plans	383
Financing applications	220
Financing applications, €	5.434.793 €
Investment plans	17
Investment plans, €	7.724.000 €
Redirected to the network	504
Redirected from the network	151

#### Thank You!

